

Avoidable Imaging Wave II

How MIPS, CPIA, CEDR metrics relate to E-QUAL Clinician Engagement in Avoidable Imaging Initiatives





Presenters



Dr. Jay Schuur



Dr. John Sverha

TCPi Transforming Clinical Practices Initiative



Disclaimer

The project described is supported by Funding Opportunity Number CMS-1L1-15-002 from the U.S. Department of Health & Human Services, Centers for Medicare & Medicaid Services. The contents provided are solely the responsibility of the authors and do not necessarily represent the official views of HHS or any of its agencies.



American College of Emergency Physicians[®] Advancing emergency care_____/__

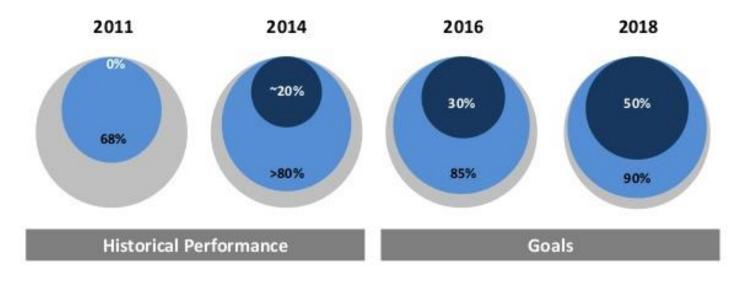


Drive to Transform Clinical Practice

Target percentage of payments in 'FFS linked to quality' and 'alternative payment models' by 2016 and 2018



Alternative payment models (Categories 3-4) FFS linked to quality (Categories 2-4) All Medicare FFS (Categories 1-4)

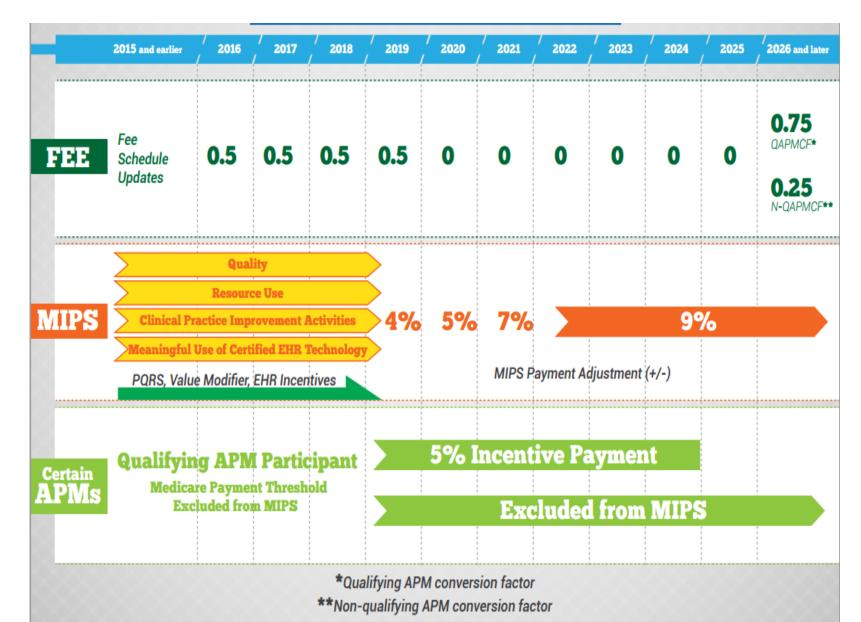


TCPi Transforming Clinical Practices Initiative

American College of Emergency Physicians[®] Advancing emergency care __________



MACRA Timeline



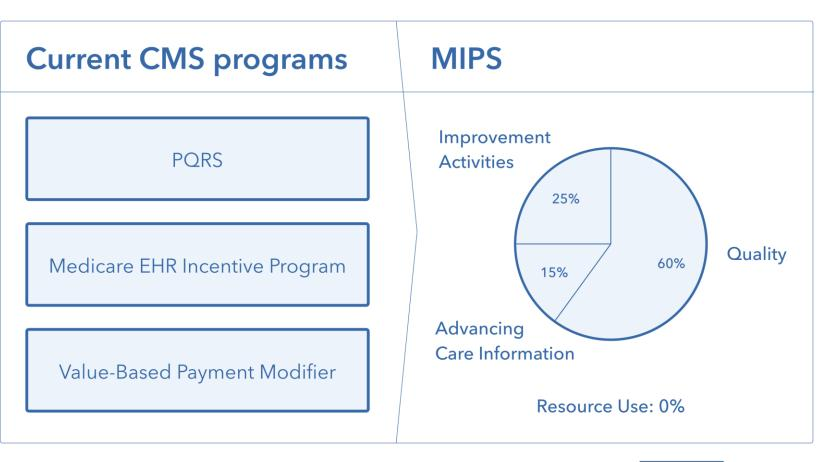
TCPi Transforming Clinical Practices Initiative

American College of Emergency Physicians®



TCPi Transforming Clinical Practices Initiative



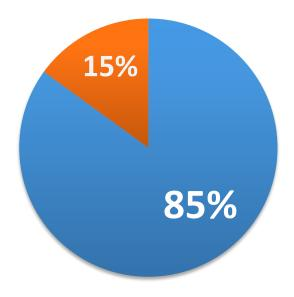






MIPS Credit 2017

 Emergency clinicians only to be measured on Quality and CPIA



Quality

- Clinical Practice Improvement Activities
- Resource Use
- Advancing Care Information



American College of

ADVANCING EMERGENCY CARE ______



Transforming Clinical Practices Initiative

American College of Emergency Physicians[®]

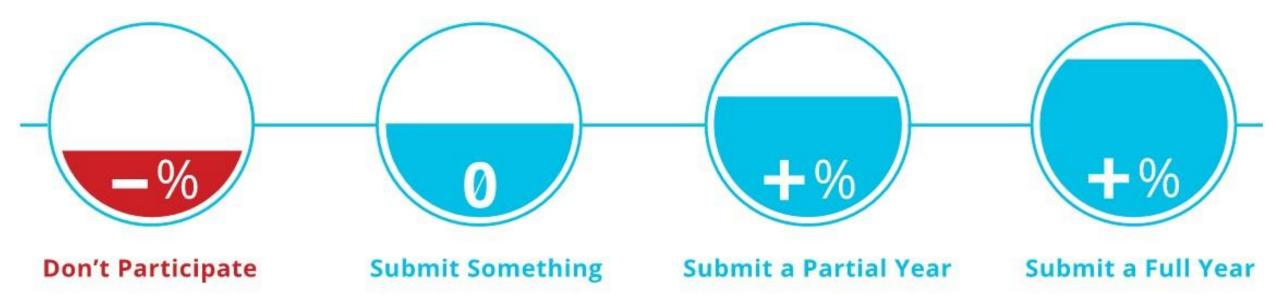
TCP*i*

CPIA Activity Scoring

- Participation not Performance
- Activities
 - High (20 points)
 - Medium (10 points)
- Maximum Points
 - 2017: 40 points
 - Future: 60 points

Pick Your Pace in MIPS

If you choose the MIPS path of the Quality Payment Program, you have three options.



Not participating in the Quality Payment Program:

If you don't send in any 2017 data, then you receive a negative 4% payment adjustment.

Test:

If you submit a minimum amount of 2017 data to Medicare (for example, one quality measure or one improvement activity for any point in 2017), you can avoid a downward payment adjustment.

Partial:

If you submit 90 days of 2017 data to Medicare, you may earn a neutral or small positive payment adjustment.

Full:

If you submit a full year of 2017 data to Medicare, you may earn a moderate positive payment adjustment.



Transforming Clinical

Practices Initiative

American College of Emergency Physicians[®]

TCPi

Medium Value Activities (10 points each) Participation in EQUAL will satisfy

- IA_PSPA_19
- IA_PSPA_18
- IA_PSPA_16
- IA_PSPA_17
- IA_PSPA_20
- IA_BE_14
- IA_BE_21
- IA_BE_12
- IA_PSPA_4

Earn a total of 90 points by completing all 10-12 activities in the collaborative.

E-OUAL EMERGENCY OUALITY NETWORK



Support more than 150,000 clinicians in their practice transformation work

Improve health outcomes for millions of Medicare, Medicaid and CHIP beneficiaries and other patients

Reduce unnecessary hospitalizations for 5 million patients

Generate \$1 to \$4 billion in savings to the federal government and commercial payers

Sustain efficient care delivery by reducing unnecessary testing and procedures


Build the evidence base on practice transformation so that effective solutions can be scaled

TCPi Transforming Clinical Practices Initiative



TCPi Transforming Clinical Practice Initiative











"engage emergency clinicians and leverage emergency departments to improve clinical outcomes, coordination of care and to reduce costs"

- Improving outcomes for patients with sepsis
- Reducing avoidable imaging in low risk patients by implementation of ACEP's Choosing Wisely recommendations
- Improving the value of ED evaluation for low risk chest pain by reducing avoidable testing and admissions



Transforming Clinical Practices Initiative



5 Targets

- CT for minor head trauma
- CT for low risk suspected PE
- All imaging for low risk back pain
- CT for recurrent renal colic
- CT for syncope



American College of

ADVANCING EMERGENCY CARE

Emergency Physicians®



Avoidable Imaging Wave II

- Over 350 EDs across the nation have joined!
- 10 month learning period (March December)
- Build upon Wave I offerings



E-OUAL EMERGENCY OUALITY NETWORK

Which ACEP Choosing Wisely [™] recommendations is your ED either engaged in or interested in?

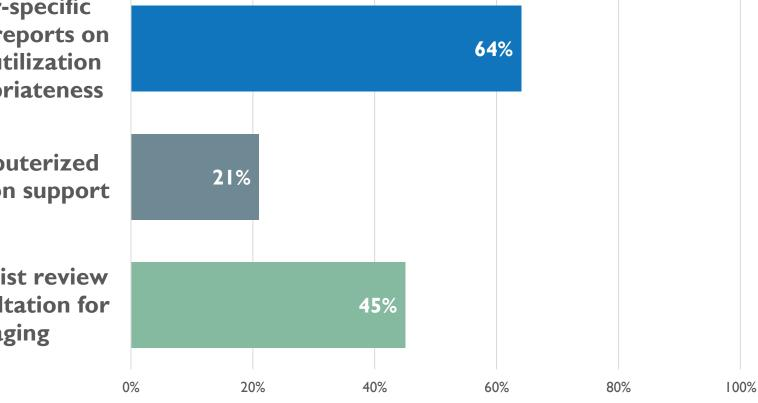
	Currently engaged in QI activities	Interested in starting a QI activity
Avoid CT of the abdomen and pelvis in young patients with recurrent renal colic	32%	69%
Avoid lumbar imaging in patients with atraumatic low risk back pain without red flags	49%	53%
Avoid chest CT imaging for PE in low pre-test probability patients with a negative D-Dimer or PERC rule	45%	57%
Avoid CT imaging of the head in atraumatic syncope with a normal neurological exam	39%	63%
Avoid CT imaging of the head for mild traumatic head injury meeting established clinical criteria	57%	45%

TCPi Transforming Clinical Practices Initiative

EMERGENCY QUALITY NETWORK **E-QUAL**

Which of the following QI approaches have been used in your ED?

Provider-specific feedback reports on imaging utilization or appropriateness Computerized decision support **Radiologist review** or consultation for imaging



Transforming Clinical TCP*i* **Practices Initiative**

American College of Emergency Physicians[®] ADVANCING EMERGENCY CARE



Avoidable Imaging Wave II Activities

Recruitment & Enrollment

- Enrollment Pledge
- Quality Readiness **Assessment Survey**

Learning Period (10 months)

- Monthly Webinars, Office Hours
- Tool kit
- Publicize guidelines
- Disseminate CME
- Submit benchmarking data

Wrap Up

- Data Reports
- Summary Report
- Lessons Learned
- eCME, MOC, MIPS credit



Transforming Clinical Practices Initiative





E-QUAL: Avoidable Imaging Toolkit

TCPi Transforming Clinical Practices Initiative

- Updates on most recent imaging literature
- Webinar/Podcast series
 - Initiation & implementation of reducing avoidable imaging initiatives
 - Latest developments in imaging diagnostics and treatment
- Quality Improvement guides from leading national experts



Monthly Activity Tracker



American College of Emergency Physicians[®]

Activity Tracker

Activity 5

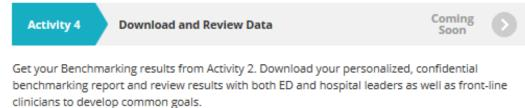
Use the E-QUAL portal to track and complete activities for the Wave II Avoidable Imaging Initiative. Activities are aligned with E-QUAL webinars and educational offerings but can be completed at any time during the learning collaborative.



Submit your E-QUAL Avoidable Imaging Initiative Participation Agreement, assemble your list of local clinicians and leaders, and kick-off your E-QUAL avoidable imaging quality improvement project with a short presentation.



Identify interest in best practices to reduce avoidable imaging and gain early sponsorship and support from hospital and ED leadership to ensure the success of your Avoidable Imaging QI work. Report on your avoidable imaging quality improvement plan.



Commit to Data-Driven Best Practices

Coming

Soon

Resources

E-QUAL Avoidable Imaging Tool Kit

Choosing Wisely Recommendations

Patient Engagement Materials (CDC Resources)

Patient Engagement Materials (ACEP Resources)

EMERGENCY QUALITY NETWORK **E-QUAL**

Monthly Activity Tracker





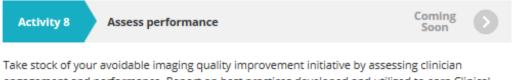




Practice change requires the engagement and enthusiasm of front-line clinicians. Help us understand which E-QUAL products your clinicians have found most useful and how you integrated evidence-based tools in your ED to reduce avoidable imaging.

Activity / Develop a QPP Plan Soon

Requirements of the new CMS Quality Payment Program (QPP) can be met through participation in E-QUAL and by your avoidable imaging quality improvement efforts. Your quality improvement activities in 2017 can determine up to 4% of your payments in 2019. Develop your 2017 QPP plan before June 1, 2016 to ensure you meet all deadlines.



engagement and performance. Report on best practices developed and utilized to earn Clinical Practice Improvement Activity credit.



disseminated across the E-QUAL Network.



Avoidable imaging quality improvement requires the use of iterative Plan-Do-Study-Act Cycles. Submit recent data (July to September 2016) for benchmarking on avoidable imaging performance.



Transforming clinical practice in the ED requires sustained focus and re-assessment. Submit your post-Wave II Quality Readiness Assessment to benchmark quality improvement activities and identify future opportunities for practice improvement.



Transforming Clinical

Practices Initiative

American College of

ADVANCING EMERGENCY CARE

Emergency Physicians[®]

E-QUAL and MOC Part IV Credit

- E-QUAL will be listed on the ABEM drop down list of opportunities
 - ED Director will need to be listed attesting that the individual participated in E-QUAL
 - E-QUAL hopes to develop "automatic" credit soon

E-QUAL and CME Credit

- All E-QUAL webinars/podcasts will be associated with eCME credit
- To obtain credit visit the E-QUAL homepage

E-OUAL EMERGENCY OUALITY NETWORK

CEDR - Clinical Emergency Data Registry

Overview Advantages FAQs Resources Measures News Participate

Welcome to ACEP's New Clinical Emergency Data Registry

As part of its ongoing commitment to providing the highest quality of emergency care, ACEP has developed the CEDR registry. This is the first Emergency Medicine specialty-wide registry at a national level, designed to measure and report healthcare quality and outcomes. It will also provide data to identify practice patterns, trends and outcomes in emergency care. CEDR is an evolving registry, which will support emergency physicians' efforts to improve quality and practice in all types of EDs even as practice and payment policies change over the coming years. ACEP has applied to CMS for CEDR to become a "qualified clinical data registry" or QCDR, so to help emergency physicians and clinicians meet both the Centers for Medicare and Medicaid Services' Physician Quality Reporting System (PQRS) reporting and potentially regional and national certification requirements.

Why Should You Participate?

Instead of being mired in an alphabet soup of reporting requirements, CEDR allows for a single data capture to fulfill the requirements of multiple programs, making your quality measure reporting more efficient. The healthcare environment is transitioning from volume-based to value-based payment for care. The CEDR registry will ensure that emergency physicians, rather than other parties, are identifying what practices work best and for whom.





American College of Emergency Physicians®



Transforming Clinical Practices Initiative

American College of

ADVANCING EMERGENCY CARE

Emergency Physicians[®]

CEDR Goals

CEDR seeks to accept patient data from practicing emergency clinicians in a registry seeking to:

- Provide a unified method for ACEP members to collect and submit Physician Quality Reporting System (PQRS), MOC, OCC, Ongoing Professional Practice Evaluation (OPPE) data to meet quality improvement and regulatory requirements.
- 2. Promote the highest quality of emergency care for patients.
- 3. Demonstrate the value of emergency care.
- 4. Facilitate appropriate emergency care research.

E-OUAL EMERGENCY OUALITY NETWORK

Transforming Clinical Practices Initiative

American College of

ADVANCING EMERGENCY CARE_

Emergency Physicians[®]

CEDR: Qualified Clinical Data Registries (QCDRs)

- Data aggregator platform
 - Utilize data from all sources (billing, EHR) for all patients
- Allows ACEP to develop clinically meaningful and feasible quality measures
- QCDR allows for
 - Benchmarking reports in real-time
 - CMS payment incentives
 - TJC OPPE/FPPE Compliance
 - MOC Part IV activities (in conjunction with ABEM)

E-OUAL EMERGENCY OUALITY NETWORK

Flavors of Data Registries

Qualified

Clinical Data Clinical Data PQRS Registries Registries Registries Manually Claims-data EHR data Abstracted Data Billing supported Quality focused **Research Focus** EP and Group and Hospital reporting **EP** reporting Hospital reporting Minimal payment PQRS focus **MIPS focus** incentive

TCPi Transforming Clinical Practices Initiative

E-OUAL EMERGENCY QUALITY NETWORK

Transforming Clinical

Practices Initiative

American College of

ADVANCING EMERGENCY CARE_

Emergency Physicians[®]

TCPi

Why use a QCDR (CEDR)?

- More measure options
 - PQRS & Non-PQRS Measures
 - ACEP developed measures in CEDR
 - Electronic clinical quality measures
- All payer (not just Medicare beneficiaries)
- Pick measures before reporting
- Also meet TJC OPPE and ABEM MOC Part IV

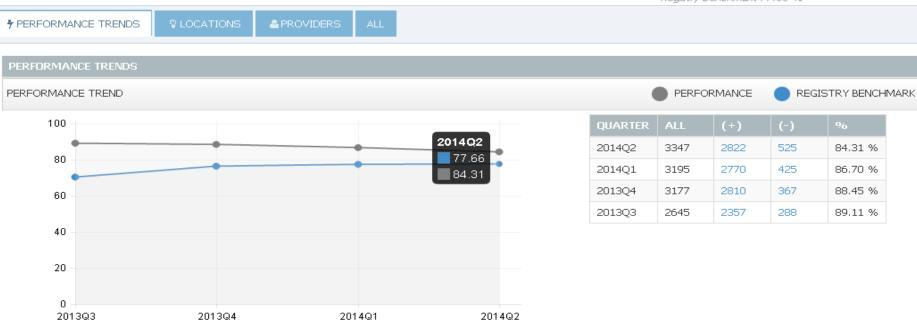
E-OUAL EMERGENCY OUALITY NETWORK

Example Dashboard

Web Demo practice

CEDR e01: Emergency Department Utilization of CT for Minor Blunt Head Trauma for Patients Aged 18 Years and Older



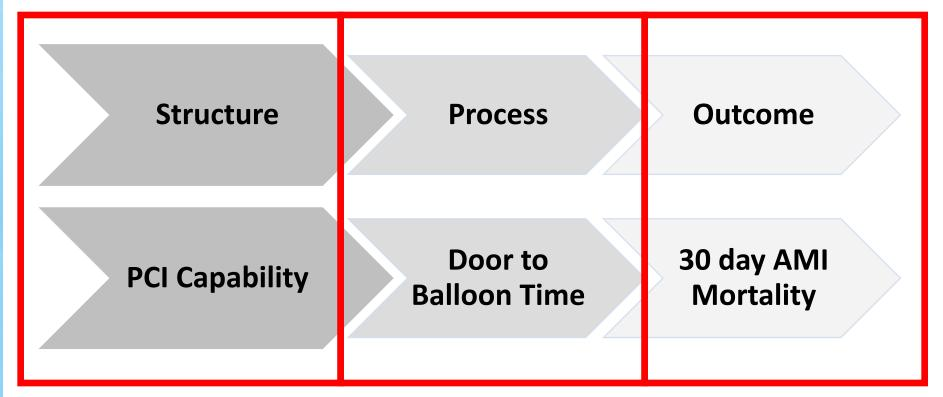


TCPi Transforming Clinical Practices Initiative



How Do We Measure Quality?

Donabedian Framework of Quality Measurement



TCPi Transforming Clinical Practices Initiative



Clinician Engagement in Avoidable Imaging Initiatives

John Sverha, MD, FACEP

ED Director of Clinical Operations, Virginia Hospital Center Chief Value Officer, Emergency Medicine Associates

TCPi Transforming Clinical Practices Initiative

Definition of ENGAGEMENT

- **1 a** : an arrangement to meet or be present at a specified time and place a dinner *engagement*
 - **b**: a job or period of employment especially as a performer
- 2 : something that engages : PLEDGE
- **3 a** : the act of **engaging** : the state of being **engaged**
 - **b**: emotional involvement or commitment
 - seesaws between obsessive *engagement* and ambiguous detachment Gary Taylor
 - **C**: BETROTHAL
- 4 : the state of being in gear
- **5** : a hostile encounter between military forces



Modern Healthcare The leader in healthcare business news, research & data

Engagement is a core competency for healthcare

By Debbie Ritchie | October 7, 2016

We each got into healthcare to make a difference in the lives of others. As healthcare providers, the most fulfilling days are realized when patients are engaged with their own health and with their caregivers. The more we focus on helping others engage, the more we engage ourselves.

Defining a physician engagement strategy

Save in Library

A shortsighted approach to engagement

Engagement initiatives often underperform because organizations leave the development of an optimal engagement strategy to a survey. Efforts to enfranchise physicians in performance improvement should be driven in part by survey findingsbut also by attributes such as employment relationship, leadership capacity, and executive commitment.

BECKER'S -**Hospital Review**

Bridging the divide: How the level of physician engagement can make or break your hospital

Written by Tamara Rosin (Twitter | Google+) | April 14, 2015 | Print | Email



2

The importance of strong physician engagement is far from new, but hospital and health system CEOs recently elevated it to the most promising means of improving performance, according to The Advisory Board Company's Annual Health Care CEO survey.

This year, hospital and health system CEOs were twice as likely to rate physician engagement as their best Share opportunity to improve performance compared with other options - such as redesigning service portfolios for population health, strengthening primary care physician alignment and controlling avoidable utilization, among

others — with 90 percent of respondents reporting an interest in physician engagement. Last year, survey G+1 respondents ranked physician engagement as the third-best opportunity to improve performance.

Engaged physicians approach their work with energy and enthusiasm, are dedicated to their patients and truly committed to the improvement of their organizations. In contrast, disengagement among physicians can pose a serious impediment to achieving an organization's goals.



TCPi Transforming Clinical Practices Initiative

How do you get clinicians engaged in your avoidable imaging initiative?

- Opportunities to encourage engagement can be described in relation to the phases below:
 - 1) Initiative <u>Development</u>
 - 2) Initiative Implementation
 - 3) Initiative <u>Sustainment</u>



Engagement Strategies - Development

- Obtain feedback from your clinicians to determine which topics related to avoidable imaging to prioritize
- Clinicians often have a good sense as to where variability in practice patterns exist and where the greatest gaps exist between current practice and best practice

Topic	Commonto	Vataa
Topic	Comments	Votes
Cellulits and admit	Very dependent on care	x
	coordination; some recent	
	guidance from IDSA;	
	recent literature suggests	
	frequently misdiagnosed	
Asthma and admit	Consider adopting an	XXX
	asthma severity scoring	
	system	
COPD and admit		
Syncope and admit	Common condition with	XxxXxxxxx
	significant variability but	
	no decision rule that is	
	widely adopted; not in	
	choosing wisely	
CHF and admit		x
PE and admit	Lots of pressure to	xx
	discharge at EMA sites	
	currently; could possibly	
	use PESI score	
Pneumonia and admit	Could use Pneumonia	x
	Severity Index	
Afib/RVR and admit	Common although heavily	x
	dependent on arranging	
	close cardiology follow up;	
	variability may be due to	
	this issue	
C-spine Trauma	Not sure about evidence	
	for CT vs plain films;	
	controversial issue	
Flank pain/stone and CT	Choosing Wisely topic;	XXxxx
	EQUAL initiative 2017;	
	might be able to limit to	
	those with previous	
	stones	
Syncope and Head CT	Choosing Wisely topic;	XXXX
	relatively simple topic	
	that may not require full	
	pathway; might look at	
	EMA data first to see if	
		1
	this is an issue	
Headache and CT	this is an issue Common issue; failed CMS	xXxx

American College of Emergency Physicians[®]

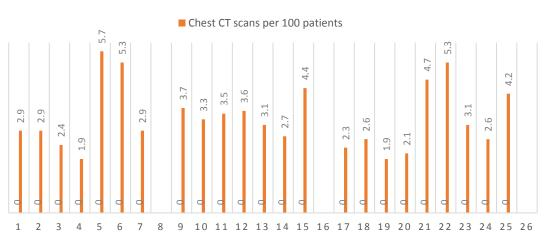
Transforming Clinical Practices Initiative



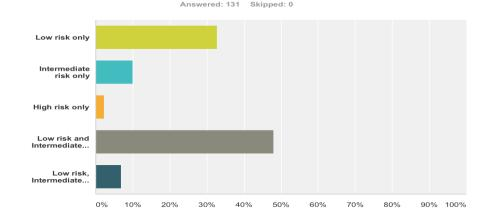
Engagement Strategies - Development

- Provide data on variability in resource utilization
- Consider also conducting survey to detect variability in response to standardized questions or scenarios

CHEST CT UTILIZATION



In which of the following patient groups do you order a d-dimer?







Engagement Strategies - Development

- Identify a champion or project lead – preferably other than site director
- Allow all clinicians to provide feedback in imaging guideline development
- Clinician feedback allows confidence that their peers have "vetted" the guidance for their practice environment

<section-header><section-header><section-header><section-header><section-header><section-header><section-header> <section-header>

Clinical Pathway Development Process

- 1. Identify high priority topic appropriate for pathway development
- 2. Assign project lead(s) to review evidence and draft pathway
- 3. Presentation of draft pathway to:
 - Clinical Operations Council
 - Site Chairs
 - All providers
- 4. Revise draft pathway based on feedback

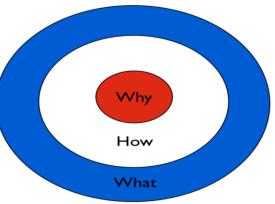


TCPi Transforming Clinical Practices Initiative



Engagement Strategies -Implementation

- Consider targeted education at the time of "go live"
- Make sure the "why" is addressed when reducing avoidable imaging
 - Radiation harm
 - IV contrast harm
 - Costs to patient/system
 - Quality measure
 - Length of stay
- Reassure clinicians that well-reasoned and documented variations from guideline acceptable
- Consider education to other ED stakeholders RN's and <u>scribes</u>



American College of Emergency Physicians[®]

ADVANCING EMERGENCY CARE_

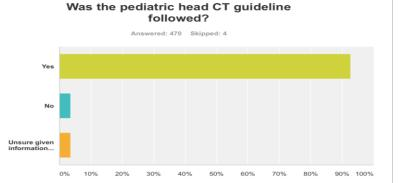
Transforming Clinical Practices Initiative

EMERGENCY **E-QUAL QUALITY** NETWORK

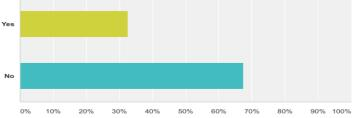
Engagement Strategies -Implementation

- Feedback to clinicians after implementation is encouraged
 - Utilization of imaging resource
 - Adherence to imaging guideline
- Imaging guideline adherence typically
 - requires chart abstraction
 - Data registry feedback option
 - Manual chart audit option
 - Clinicians can perform limited audits

 - Audit burden limits sample size







Transforming Clinical TCPi **Practices Initiative**

American College of Emergency Physicians[®] ADVANCING EMERGENCY CARE

- Performance results should be transparent



Engagement Strategies - Sustainment

- Periodic performance feedback allows continued engagement despite other competing initiatives and departmental priorities
- Incorporate imaging guidelines into orientation and onboarding of new clinicians
- Periodically review and revise your group's imaging guidelines to insure they continue to represent best practice
- Consider incorporating imaging guideline adherence into performance evaluations





Emergency Physicians[®]

American College of

ADVANCING EMERGENCY CARE

Measuring Engagement

Q13 Which of the descriptions best matches your sentiment toward the clinical pathways

~	They make my job a lot easier by providing up-to-date and evidenced base recommendations that have been vetted by my peers.	78.22%
-	I use them although I would prefer more flexibility in how I treat my patients	14.85%
-	They don't really help as I'm already comfortable in how I'm treating my patients.	6.93%



Transforming Clinical

Practices Initiative

American College of Emergency Physicians[®]

ADVANCING EMERGENCY CARE

TCPi



- Clinician engagement is necessary for successful implementation of your initiative to reduce avoidable imaging
- During guideline development, consider allowing providers to prioritize potential initiatives and allow them to have input in developing the imaging guideline
- During implementation, consider targeted education emphasizing the "why" behind the pathway and provide transparent feedback related to imaging resource utilization and guideline adherence
- Include periodic clinician feedback after implementation, orient new clinicians to imaging guidelines, and periodically revise imaging guidelines to sustain clinician engagement





TCPi Transforming Clinical Practices Initiative

American College of Emergency Physicians® Advancing emergency care __________



What's Next?

- Activate your E-QUAL portal
 Portal invites will be sent out by Friday
- Register for the April Webinar
 <u>www.acep.org/equal</u>



American College of Emergency Physicians[®] Advancing emergency care _____/__ Questions? Contact the E-QUAL team at equal@acep.org